Canfor Pulp Income Fund



Raymond James Paper and Forest Products Conference New York, NY

September 17, 2007

Paul Richards President & CEO

Disclosure of Risk Factors

Certain statements in this presentation constitute "forward-looking statements" which involve known and unknown risks, uncertainties and other factors that may cause actual results to be materially different from any future results, performance or achievements expressed or implied by such statements. Words such as "expects," "anticipates," "intends," "plans," "will," "believes," "seeks," "estimates," "should," "may," "could" and variations of such words and similar expressions are intended to identify such forward looking statements. The risks and uncertainties are detailed from time to time in reports filed by Canfor Pulp Income Fund and Canfor Pulp Limited Partnership (Canfor Pulp or Partnership) with the securities regulatory authorities in all of the provinces and territories of Canada to which recipients of this presentation are referred to for additional information concerning the Partnership, its prospects and uncertainties relating to the Partnership and its prospects. These statements are based on management's current expectations and beliefs and actual events or results may differ materially. New risk factors may arise from time to time and it is not possible for management to predict all of those risk factors or the extent to which any factor or combination of factors may cause actual results, performance and achievements of the Partnership to be materially different from those contained in forward-looking statements. The forward-looking statements are based on current information and expectations and the Partnership assumes no obligation to update such information to reflect later events or developments, except as required by law.

In this presentation, references are made to EBITDA (Earnings before Interest, Taxes, Depreciation and Amortization) and distributable cash. Canfor Pulp considers EBITDA and distributable cash to be an important indicator for identifying trends in the performance and of the Fund's ability to generate funds to meet its debt service, capital expenditure requirements and to make cash distributions to its partners. EBITDA and distributable cash is not a generally accepted earnings measure and should not be considered as an alternative to net income or cash flows as determined in accordance with Canadian generally accepted accounting principles. As there is no standardized method of calculating EBITDA and distributable cash , the Fund's use of these terms may not be directly comparable with similarly titled measures used by other entities.

Unless otherwise noted, all financial references are in Canadian dollars.

Overview

3 mills in the central interior of British Columbia

- Pulp capacity of 1.0 million tonnes
- Kraft paper capacity of 135,000 tonnes
- 4 pulp machines and 1 paper machine

Business spun out from Canfor Corporation on July 1, 2006

- Canfor currently owns 50.2%
- Canfor Pulp Income Fund (CFX.un) owns 49.8%

CFX.UN

- Float of 35.5 million units on the TSX
- Market capitalization = \$471 million *

* Unit price as at Sept 10 2007



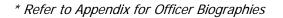
Northwood



Intercon and Prince George Pulp & Paper

Why Canfor Pulp?

- Market leadership
 - Size
 - Premium Product
 - Customer Base
- Low cost producer
- Financial strength
- Experienced management team *
- Abundant fibre supply



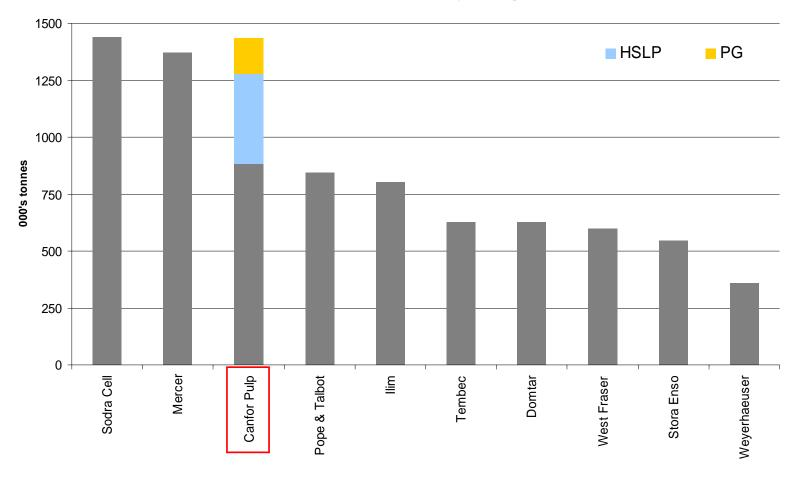








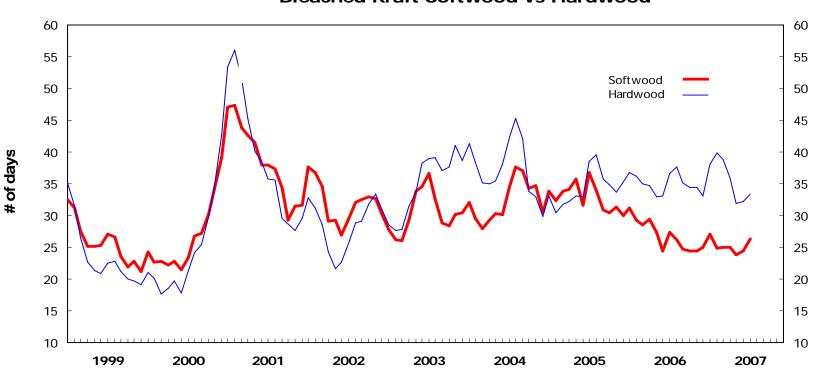
No. 3 in NBSK Globally / Largest NSK Seller



Source: PPPC & Management Estimates

Market Conditions: Low Inventory Levels

Softwood Supplier Inventories Are at 26 Days (near historical low)



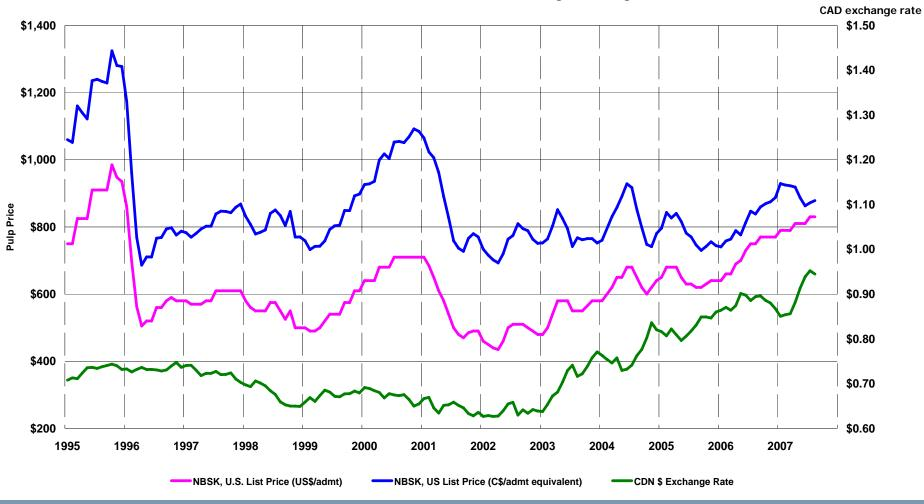
World-19* Pulp Inventories in Days Bleached Kraft Softwood vs Hardwood

Source: Valois Vision Marketing

*World 19 account for nearly 90% of Softwood Production (does not include Russia or E. Germany)

Market Conditions (continued)

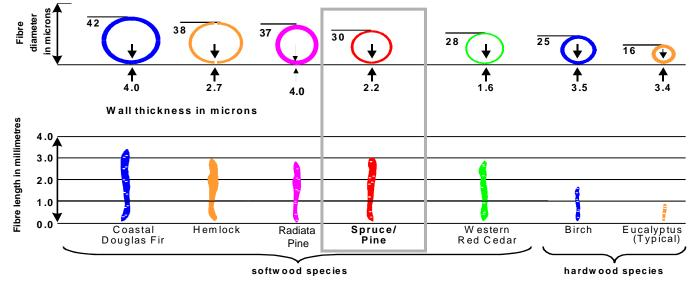
NBSK list prices continue to be strong, although mill net realization down



NBSK List Prices in \$US Delivered to North America vs. Foreign Exchange 1995 - Current

Premium Products : Reinforcing Pulp

- <u>Not all pulps are the same</u>: Northern spruce and pine fibre grown in the central interior of British Columbia is recognized as one of the the strongest in the world due to the long, slender fibres. Provides for a better printing surface, better softness and better strength.
- This fibre is the best to produce a reinforcing pulp, which in turn commands a premium price.

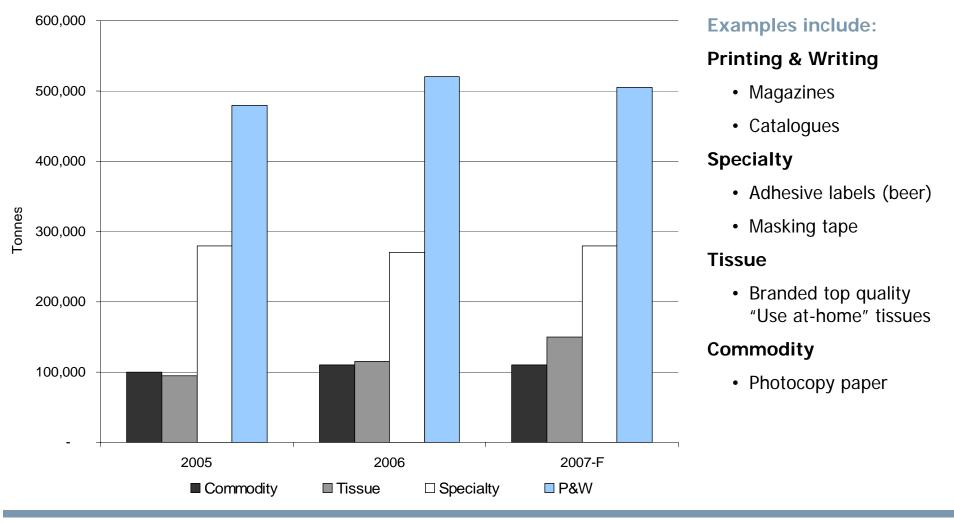


Typical Fibre Dimensions

"Weight weighted lengths measured by Kajaani FS200"

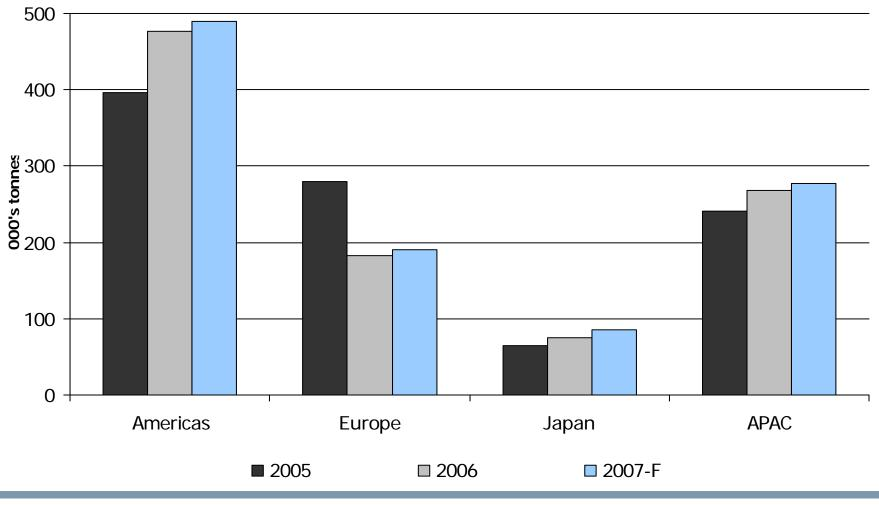


Target Customers That Need Reinforcing Pulp



Diversified Sales by Region

Maintain high mill nets with diversified sales



Canfor Pulp Income Fund

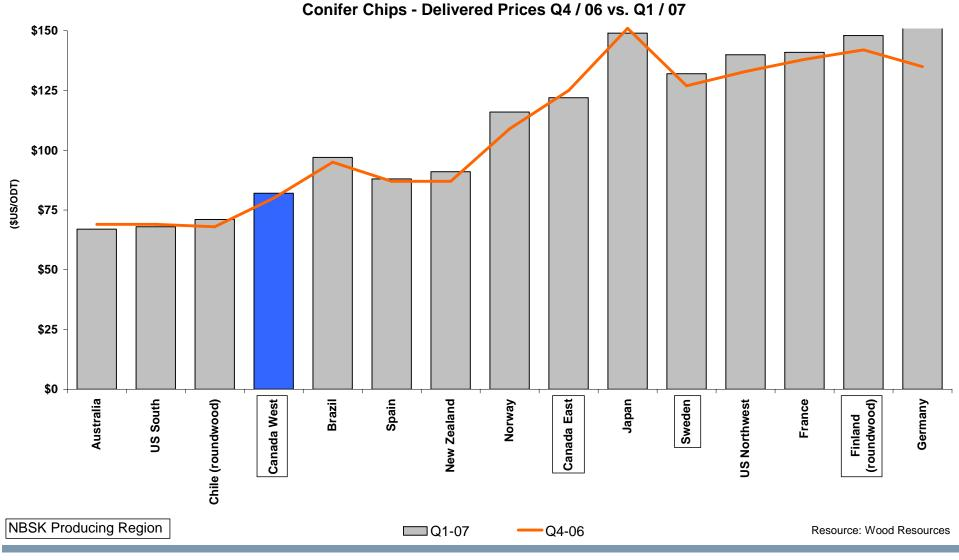


As at Q4/06 USD/mt 800 **S PŐYRY** 700 Nordic Countries 600 Western Europe 500 Eastern Europe 400 USA 300 Canada, BC Interior 200 Rest of Canada 100 1 EUR = 1.321 USD 0 1 USD = 1.150 CAD **Cumulative Capacity**

Northern Bleached Softwood Kraft Manufacturing Costs

Canfor Pulp Income Fund

Abundant and Low Cost Fibre



High Margin Producer

Top Quartile EBITDA per tonne producer due to:

- Revenues
 - Selling into the highest margin regions to targeted customers
- Low costs
 - Competitive fibre costs
 - Strong operations
 - Maintain cost control focus

Per PwC 2006 benchmarking study of 13 Canadian NBSK mills, Canfor Pulp's mills were Top Quartile

Financials - Strong Earnings

| <i>\$ millions unless otherwise noted</i> | 6 months ended | 6 months ended |
|---|---------------------|---------------------|
| | June 2007 | Dec 2006 |
| Sales | 477.6 | 443.3 |
| EBITDA - ebitda margin% | 111.8 <i>23%</i> | 124.4 <i>28%</i> |
| Net Income - per unit | 84.5 \$1.19 | 86.7 \$1.22 |

Financials – Strong Balance Sheet

Maintain a strong balance sheet

| \$ millions | As at June 2007 | \$ millions | As at June 2007 |
|----------------------|-----------------|-----------------------------|-----------------|
| Cash | 34.1 | Current & Other Liabilities | 224.0 |
| Current Assets | 315.5 | Long Term Debt | 117.0 |
| Fixed Assets & Other | 596.5 | Equity | 605.1 |
| Total | 946.1 | Total | 946.1 |

| ٠ | Net Debt/EBITDA (LTM) | = | 0.35 |
|---|----------------------------------|---|------|
| • | Net Debt/Equity | = | 0.14 |
| • | Yield (as at Sep 10, 2007 price) | = | 16% |

Operations Strategy

Remain Top Quartile EBITDA per tonne Producer

- Continue to improve reliability / productivity
- Focus on controllable costs
- Grow targeted end-use businesses
- Position right products / customers

Challenges and Opportunities

- Continued Strengthening of Canadian Dollar
- Low U.S. Housing Starts
 - Sawmill Residual Chips
- Mountain Pine Beetle
- Growth of Southern Hemisphere Pulps
- New Green Energy Power Generation

Summary

- Market leadership
 - Size
 - Premium Product
 - Customer Base
- Low cost producer
- Financial strength
- Experienced management team
- Abundant fibre supply

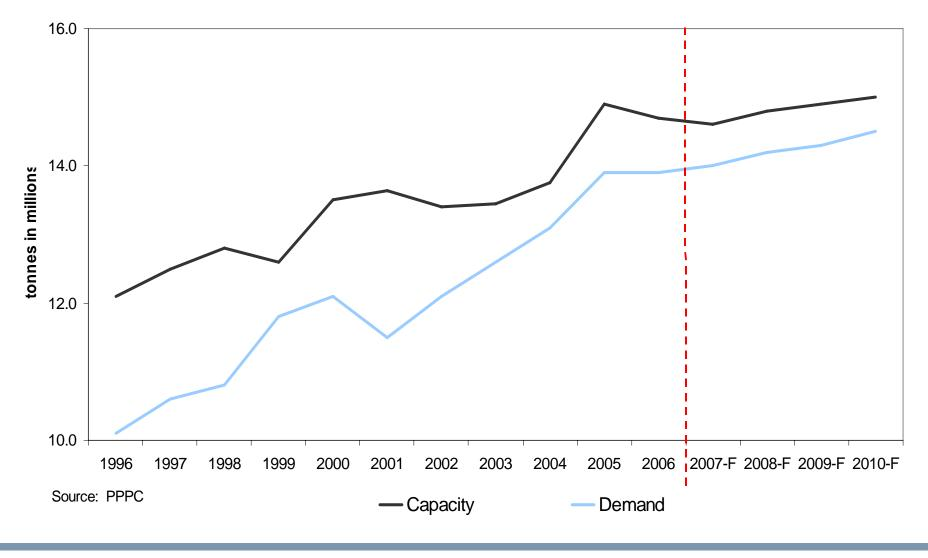




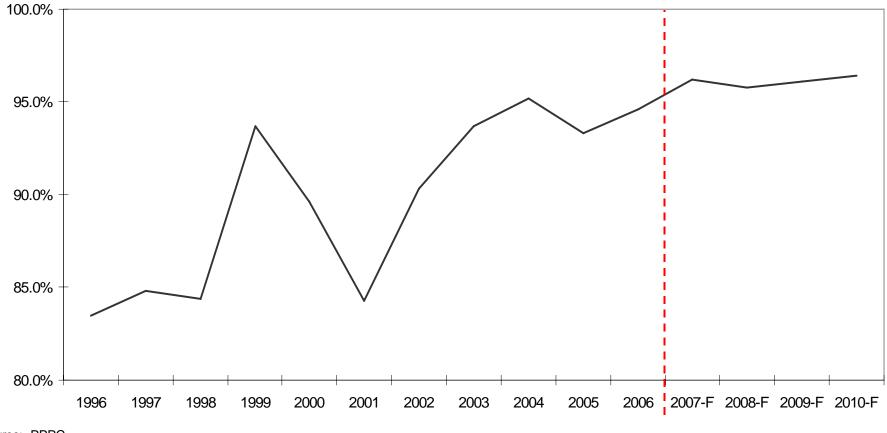


Substitution: Hardwood VS Softwood Pulp

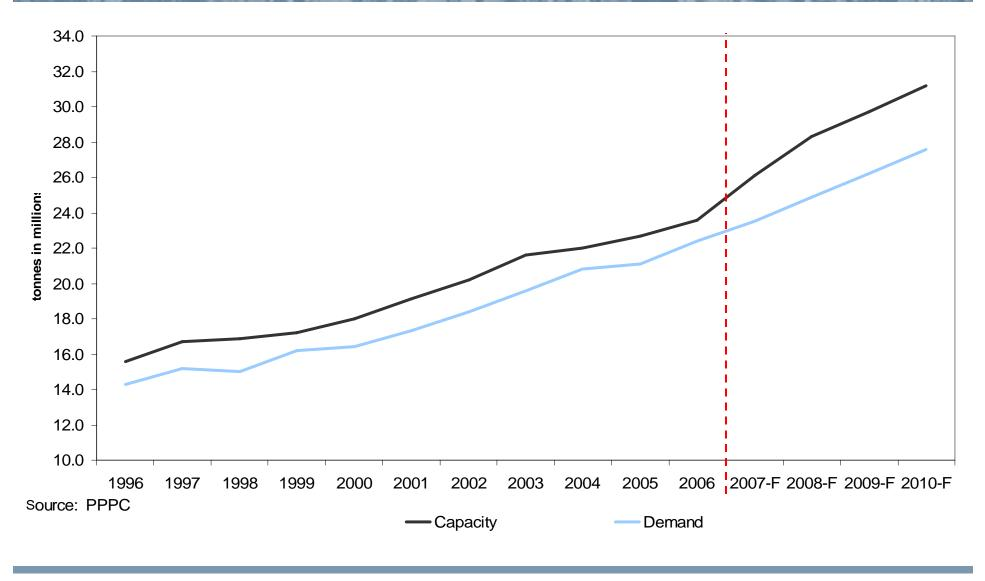
NBSK Supply & Demand



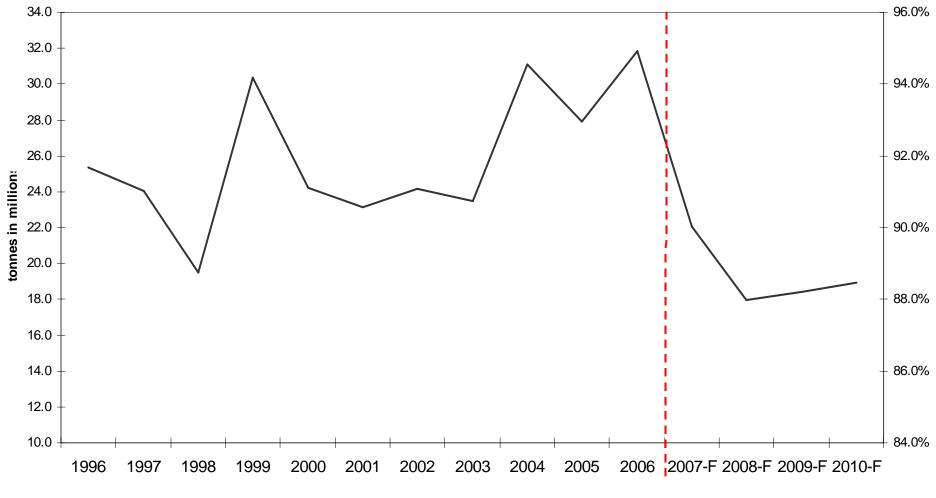
NBSK Operating Rates



Hardwood Pulp Supply & Demand



Hardwood Pulp Operating Rates



Source: PPPC

Pricing – Hardwood / Softwood Differential

NBSK/BEK US\$ Prices Delivered to North Europe, Actuals through May 2007 <u> anna</u> NBSK BEK F F

Source: Terra Choice

Canfor Pulp Income Fund

Energy Opportunity

BC Interior Fibre – The Energy Opportunity

Available Interior BC fibre sources

- Beehive burners
- Material left in the forest from logging activity
- Standing mountain pine beetle material

BC Interior Fibre – The Energy Opportunity

Energy alternatives

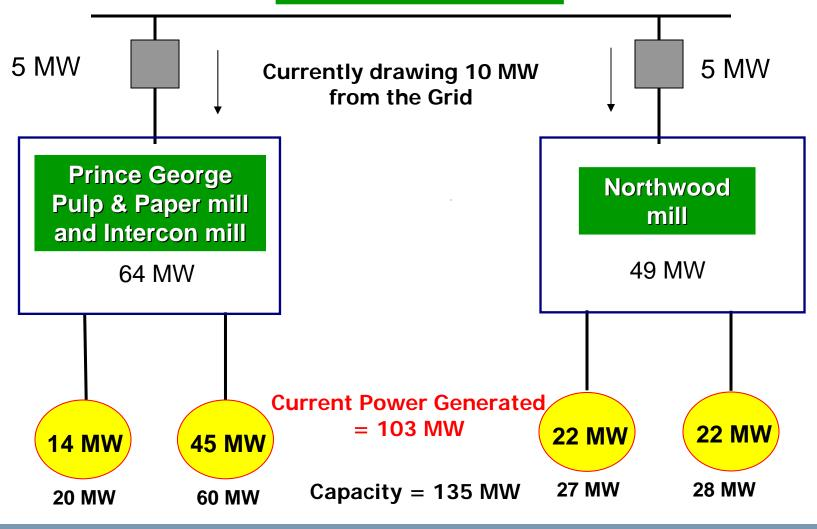
- Pellets
- Bio-refining/gasification
- Electrical power generation

Canfor Pulp

- Large power producer from biomass
- Capable of significant expansion of power generation

Canfor Pulp Power Generation Capabilities (today)

BC HYDRO SYSTEM



The Opportunity

Canfor Pulp has the power expertise, infrastructure and optimum sites

- Existing infrastructure and expertise Currently 103MW per day & skilled workforce
- **Location** Central to Pine Beetle Epidemic Area
- Fibre relationships already in place Without the complexity of overlapping tenures
- Environmental permits already in place
- Stability and synergistic benefits Linking a Power generation site to a successful low cost pulp producer partnered with a successful wood products business
- Project experience from concept to commissioning Knowledge from recent Prince George Pulp & Paper Cogen project (2005)

Questions?

CFX.UN

Arres

Contact: David Jan David.Jan@Canforpulp.com 604-312-9457

www.canforpulp.com

Appendix

APPE

- Management Bio's
- Business Overview
- Industry dynamics

Officer Biographies



Paul Richards – President & CEO

- Over 35 years in the pulp & paper business
- Worked at Weldwood, Repap, MacMillan Bloedel
- Chemical Engineer



Tom Sitar – CFO

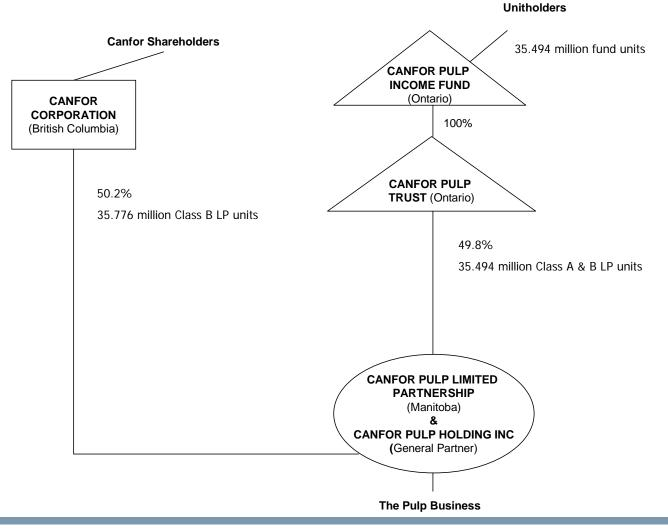
- Over 25 years of public company financial management
- Forestry experience at Weldwood as VP Finance and Treasurer
- Chartered Accountant



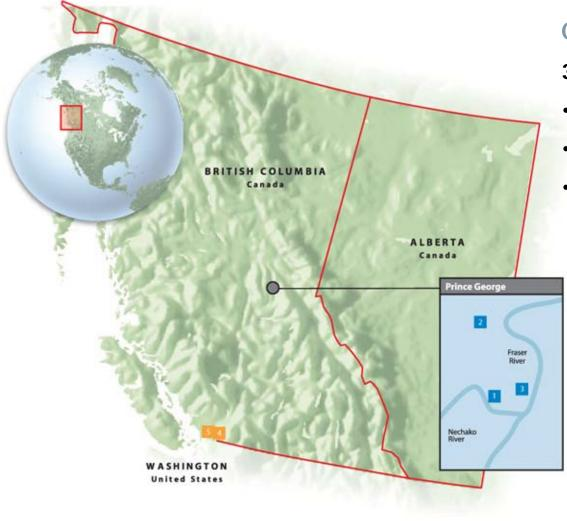
Joe Nemeth – Vice-President, Sales and Marketing

- Over 20 years of forestry experience, woodlands, lumber, plywood and pulp & paper (manufacturing and marketing)
- MBA and Bachelor of Forestry

Simplified Ownership Structure



Our Operations



Canfor Pulp Limited Partnership

3 mills in the BC Interior:

- 1 million tonnes of NBSK pulp capacity
- 135,000 tonnes of Kraft paper
- 4 pulp machines and 1 paper machine

| MI | LL/LOCATION | KEY PRODUCTS |
|----|--|--------------|
| 1 | Intercontinental | NBSK Pulp |
| 2 | Northwood | NBSK Pulp |
| 3 | Prince George Pulp & Paper | NSK Pulp |
| 3 | Prince George Pulp & Paper | Kraft Paper |
| 4 | Vancouver | Head Office |
| 5 | Canfor Pulp Research & Development Centre - Vancouver | |

- Pulp & Paper
- Other

The Operations

- Northwood
- Intercon
- Prince George Pulp & Paper

| | Northwood | Intercontinental | Prince George | e Pulp & Paper |
|---------------------------|---|------------------|---------------------------------|----------------------------|
| History | 1966 | 1968 | 19 | 966 |
| No. of employees | 500 | 300 | 400 | |
| Capacity (ADMT*) | 570,000 | 310,000 | 153,000 (pulp) | 135,000 (paper) |
| Operations | 2-line | 1-line | 1-line | 1-line |
| Markets | North America, Europe & Asia North Americ Europe | | North America & Europe | |
| Products | Bleached NBSK | | Semi-bleached and Unbleached | Bleached and Unbleached |
| Fibre consumed (Odt's) | 2.5 million | | | |
| Certification | ISO 9001 and ISO 14001 | | | |



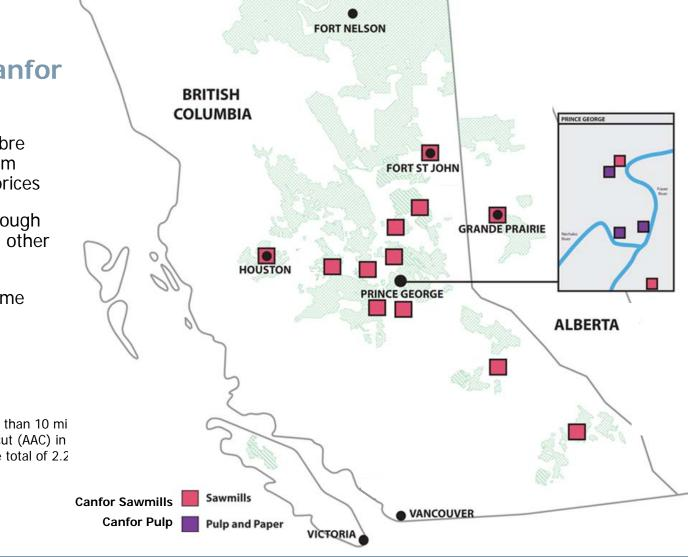
*air-dried metric tonnes; tonne = metric ton = 2240 lbs

Secure Fibre Supply

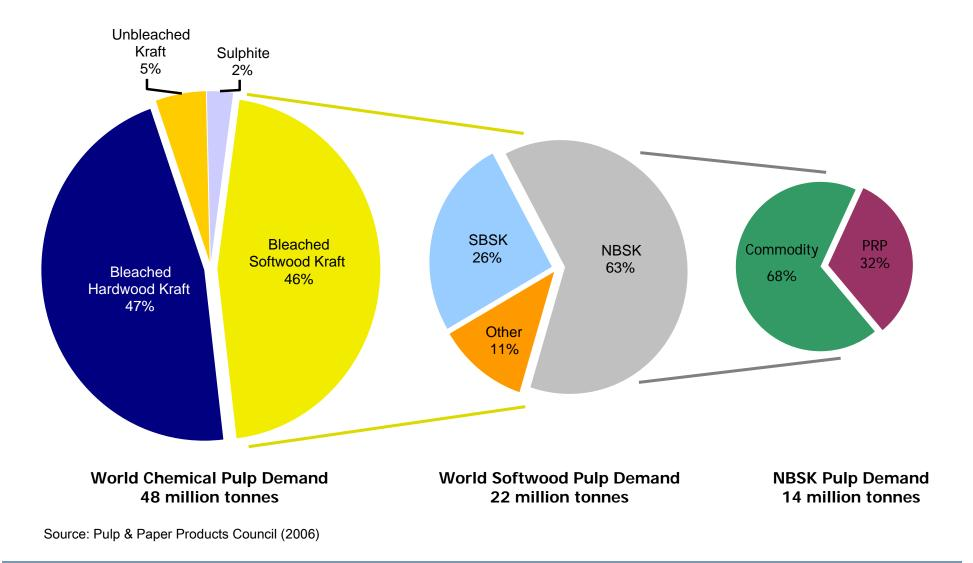
Fibre Supply Agreement with Canfor

- Purchase 1.6mm tonnes of fibre (roughly 2/3 of its needs) from Canfor at prevailing market prices
- 0.9mm tonnes purchased through fibre supply agreements with other firms
- <u>All</u> contracts based on the same pricing formula

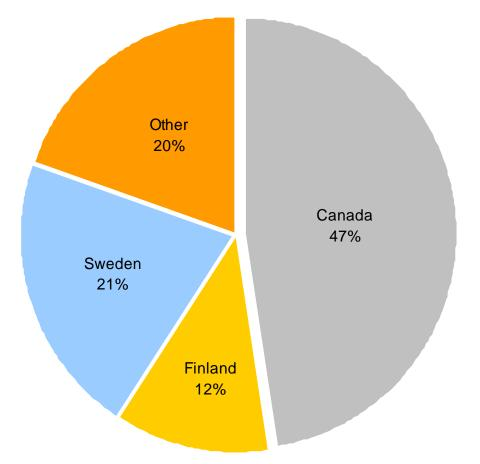
Note: Canfor's lumber mills control more than 10 mi cubic meters of allowable annual cut (AAC) in Columbia and Alberta and produce total of 2.2 tonnes of chips in BC.



Global Chemical Market Pulp Demand



Global NBSK Supply by Region (2006)



Source: Pulp & Paper Products Council

Financials - Sensitivities

- Available on www.canforpulp.com and www.sedar.com are:
 - Annual Information Form
 - Annual MD&A and Audited financial statements
 - Quarterly MD&A and financial statements
- Sensitivities

| (millions of dollars, unaudited) | Impact on annual EBITDA |
|--|-------------------------|
| Cdn dollar – US \$0.01 change per Cdn dollar | \$8 |
| NBSK pulp price – US \$10 change per tonne | \$10 |
| Fibre cost - C\$10 change per oven-dried tonne | \$25 |
| Natural gas cost - \$1 change per gigajoule | \$4 |